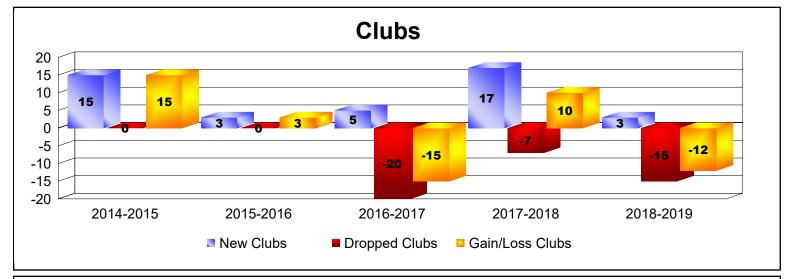
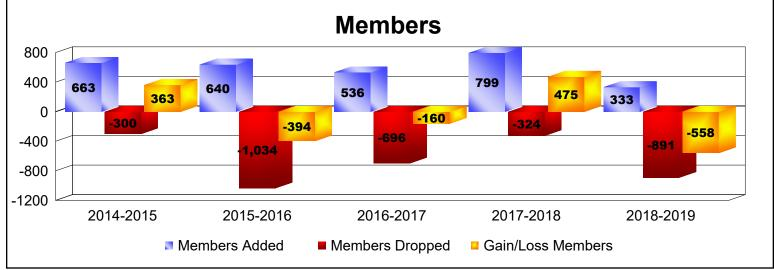
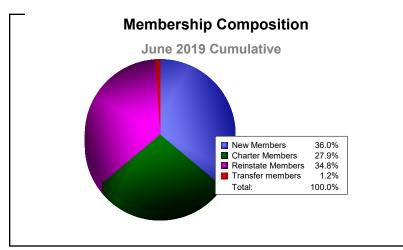
District 305 S

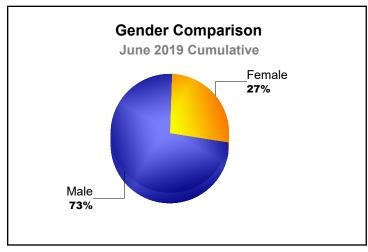
As of June 2019 Cumulative

Year	New Clubs	Dropped Clubs	Gain/ Loss Clubs	New Members	Charter Members	Reinstate Members	Transfer Members	Total Member Added	Total Members Dropped	Gain/ Loss Members
2014-2015	15	0	15	263	362	13	25	663	-300	363
2015-2016	3	0	3	150	310	149	31	640	-1034	-394
2016-2017	5	-20	-15	380	116	22	18	536	-696	-160
2017-2018	17	-7	10	369	357	54	19	799	-324	475
2018-2019	3	-15	-12	120	93	116	4	333	-891	-558
Average	9	-8	0	256	248	71	19	594	-649	-55









MBR0065 Page 1 of 1 10/23/2019 1:29:21PM